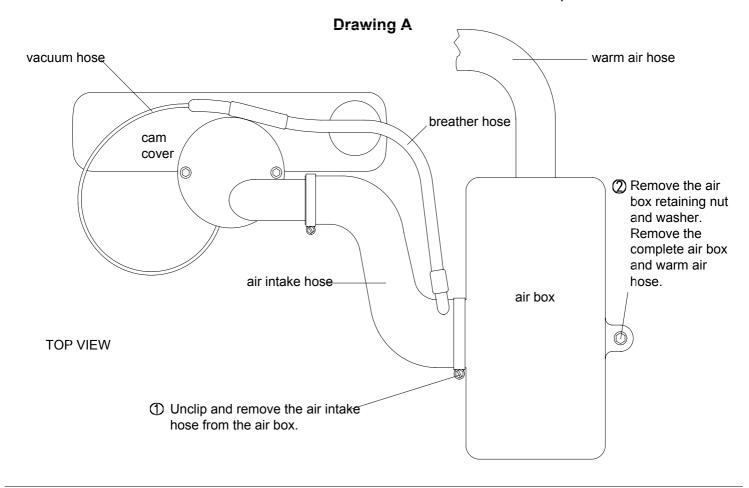
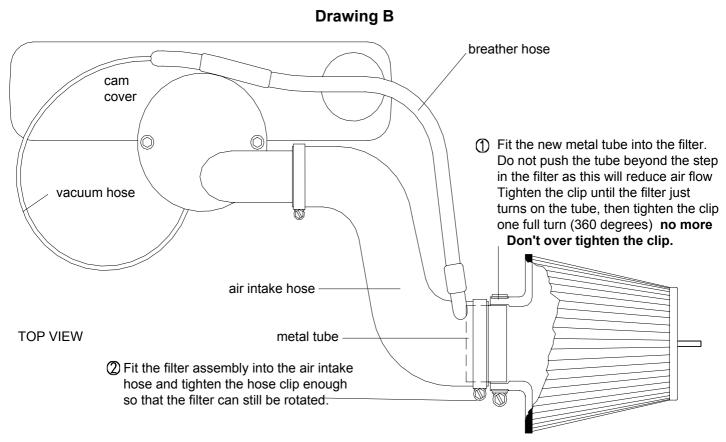
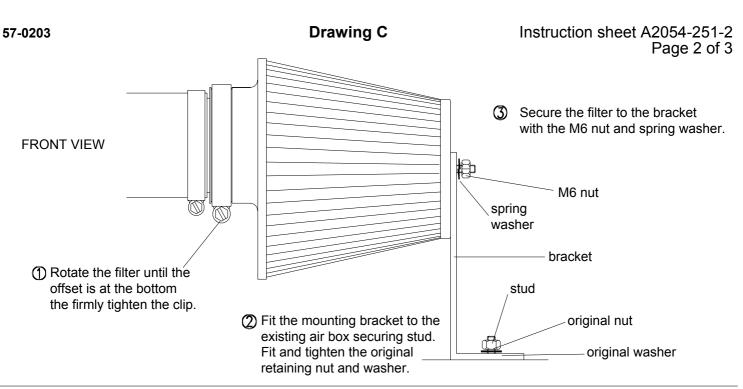
PLEASE READ THESE INSTRUCTIONS CAREFULLY <u>BEFORE</u> FITTING THIS KIT If you have a problem, however small, call our Technical Department

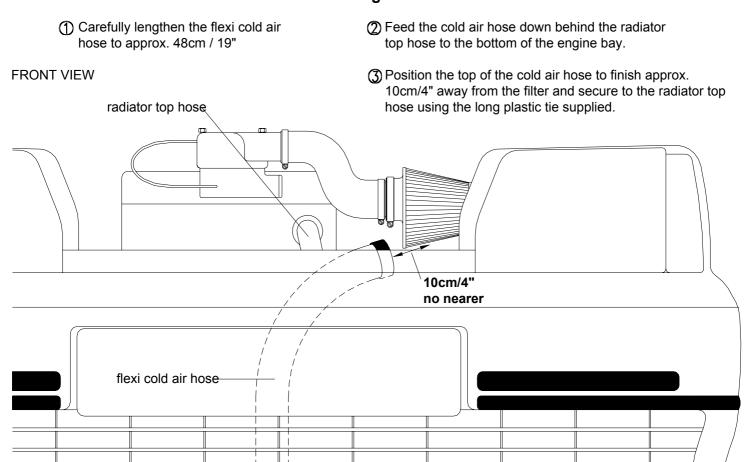
Tel:- 01925 636950. Fax:- 01925 243111. Mon - Thurs 8.30 - 5pm.







Drawing D



- Ovalise the lower end of the flexi cold air hose and position it at the front of the car just below the front lower bumper.
- (5) Tie the hose to the radiator bottom hose using the second long plastic tie supplied.

Tuning.

CAT. Cars No adjustments required

An increase in fuel mixture may be required if further modifications are carried out.

Filter Maintenance.

Under normal conditions clean and reoil the filter at approx. 40,000 miles / 65,000km.

Use only K&N cleaner and oil and follow the instructions carefully.

K&N filters are pre-oiled ready to fit

The advantage of K&N's cold air intake system.

Cooler air being denser, will show positive improvements in power over filter systems that draw hot air from the engine bay.

This Kit Should Contain:

- 1 x Air Filter
- 1 x Cold Air Hose Assembly
- 1 x Instruction Sheet
- 1 x Instruction Pack :-
 - 1 x K&N window sticker
 - 1 x Filter Maintenance Sheet
 - 1 x Million Mile Warranty
 - 1 x Leaflet
- 1 x Fixing Kit:-
 - 1 x M6 x 5 Nut
 - 1 x 6mm Spring Washer
 - 2 x Long Cable Ties
 - 1 x Metal Tube
 - 1 x Bracket
 - 1 x Clamp #48

FITTING YOUR OWN 57i KIT

If not it is essential that the person fitting the kit (e.g. mechanic)carefully follows these particular instructions even if he has fitted K&N kits before. This will save you both time and money. kits incorrectly fitted may show a loss in performance e.g. the positioning of the essential cold air hose, (flexi expandable and rubber hoses are used).

A final check under the bonnet, by yourself with the instructions, would seem sensible