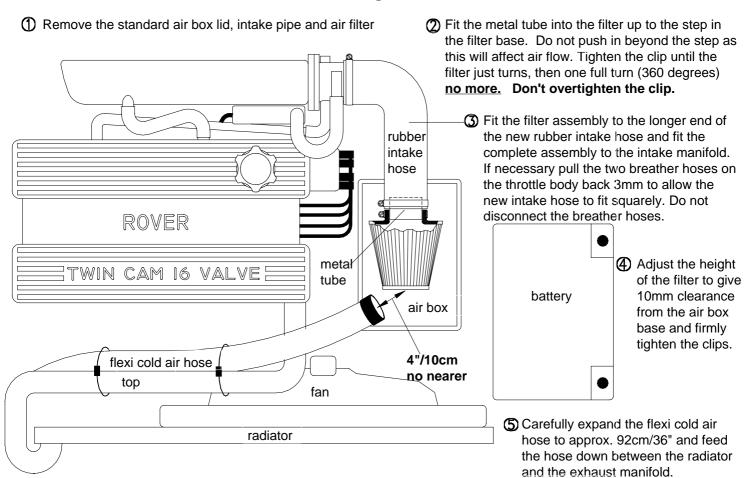
# PLEASE READ THESE INSTRUCTIONS CAREFULLY <u>BEFORE</u> FITTING THIS KIT If you have a problem, however small, call our Technical Department

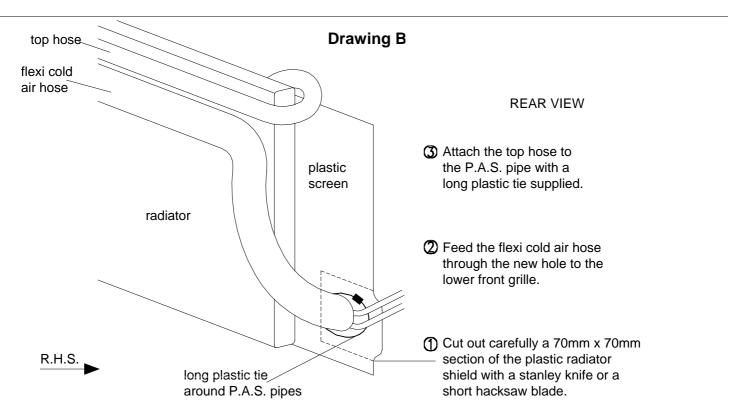
Tel:- 01925 636950 Fax:- 01925 243111. Mon - Thurs 8.30 - 5pm.

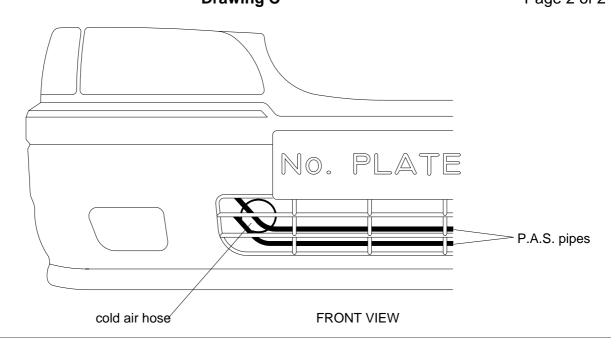
## **Drawing A**



**6** Position the hose to finish approx. 10cm/4" from the filter **no nearer** and tie the flexi cold air hose to the radiator top hose with the two long plastic ties supplied.

**TOP VIEW** 





#### Tuning.

**CAT. Cars** No adjustments required

An increase in fuel mixture may be required if further modifications are carried out.

#### Filter Maintenance.

Under normal conditions clean and reoil the filter at approx. 40,000 miles / 65,000km.

Use only K&N cleaner and oil and follow the instructions carefully.

### K&N filters are pre-oiled ready to fit

#### The advantage of K&N's cold air intake system.

Cooler air being denser, will show positive improvements in power over filter systems that draw hot air from the engine bay.

#### This Kit Should Contain:

- 1 x Air Filter
- 3 x Hose Clip #48
- 1 x Cold Air Hose Assembly
- 1 x Rubber Intake Hose
- 1 x Metal IntakeTube
- 3 x Long Cable Ties
- 1 x Instruction Sheet
- 1 x Instruction Pack :-
  - 1 x Filter Maintenance Sheet
  - 1 x K&N window sticker
  - 1 x Million Mile Warranty
  - 1 x Leaflet

# FITTING YOUR OWN 57i KIT

If not it is essential that the person fitting the kit (e.g. mechanic)carefully follows these particular instructions even if he has fitted K&N kits before. This will save you both time and money. kits incorrectly fitted may show a loss in performance e.g. the positioning of the essential cold air hose, (flexi expandable and rubber hoses are used).

A final check under the bonnet, by yourself with the instructions, would seem sensible